

## **GENUINE, PREMIUM GRADE WESTERN RED CEDAR**







# WESTERN RED CEDAR SHINGLES, BEVEL SIDING & TRIM





### **Aesthetic Quality**

Western Red Cedar is well known for its warmth, character, exceptional beauty, and legendary performance as an exterior siding or trim product. It is an extremely versatile wood specie that accepts and holds a wide range of beautiful finishes exceptionally well, including Weathering Stains, Tinted Solutions, Semi-Transparent stains and traditional solid colors, which offer the best protection.

### Sustainable

As one of nature's most sustainable materials, Elite Western Red Cedar siding and trim is made from a naturally renewable resource and cut from responsibly managed forests, ensuring that this durable material remains available to use for generations to come. Once it is cut, western red cedar is transformed from raw timber into beautiful building products that are used on residential and commercial construction projects across North America. This production process requires less energy, and also creates less air and water pollution, compared to the production of other more processed building materials like polymer based, wood composites or fiber cement products. Should you ever need to replace western red cedar, the old wood is completely biodegradable unlike other non-wood siding and trim materials.

### **Functional**

While western red cedar is known for its beauty and performance, its functionality is equally impressive. WRC building materials are not bound by the latest fashion trends and blend well with multiple architectural designs. The natural appearance of western red cedar continues to look good and perform for many years, so you'll be less likely to remodel or replace it.



Photo Credit: Scott Braman Photography/Red House Architects



### WESTERN RED CEDAR BEVEL SIDING









### **Elite Solid Bevel Siding**

Elite Solid Bevel siding is a consistent and superior quality of Western Red Cedar and is available in three grades:

- Clear VG (graded for the smooth face)
- AYE (graded for the smooth face)
- AYE TEX (graded for the rough face)

### **Elite Clear Finger Joint Bevel Siding**

Elite Clear Finger Joint Bevel Siding is also available in four grades:

- Clear VG (graded for the smooth face)
- Clear VG TEX (graded for the resawn face)
- AYE (graded for the smooth face)
- AYE TEX (graded for the rough face)



Refer to pages 17-18 for additional product specifications











## WESTERN RED CEDAR BEVEL SIDING





Photo courtesy of Corey Fitzgerald Photography



Photo courtesy of WRCLA

### **Pre-Sanded Face**

Elite enhances the finish of its bevel siding by face sanding each board to further enhance its appearance and coating adhesion.





Unfinished

Finished – Lava Grey

## **Moisture Management**

To improve the lifespan of Elite Western Red Cedar siding and trim, it is recommended that a rainscreen layer or drainable house wrap (like Slicker® Classic from Benjamin Obdyke shown below) be applied to exterior walls prior to installation of the siding to facilitate drainage and drying of any moisture on the backside of the siding.



Photo Courtesy of Benjamin Obdyke Inc.









### WESTERN RED CEDAR BEVEL SIDING **PRE-FINISHING**





### **Pre-finished Color Options**

Elite Western Red Cedar is available in a wide variety of standard and custom color options. Elite has you covered with a great assortment of the most popular, on-trend exterior siding colors. All backed by 15 year limited finish warranty.

### **Extraordinary Selection of 15 Standard Solid Colors**

Fifteen standard solid colors are available with primer plus one coat or primer plus two coats. These colors are finished upon order. All standard and custom color orders are coated with PPG machine applied coatings. Please select a standard color or provide the color that you you are trying to match. Samples may be requested for your review prior to final approval and written sign-off.

Note: Custom stain pre-finishing (Weathering Stain, Maximum Cedartone, or Semi-Transparent Stain) is not available for this product.

Stock color is shown above. Due to printing limitations the exact color cannot be replicated. Please refer to actual color sample before ordering.

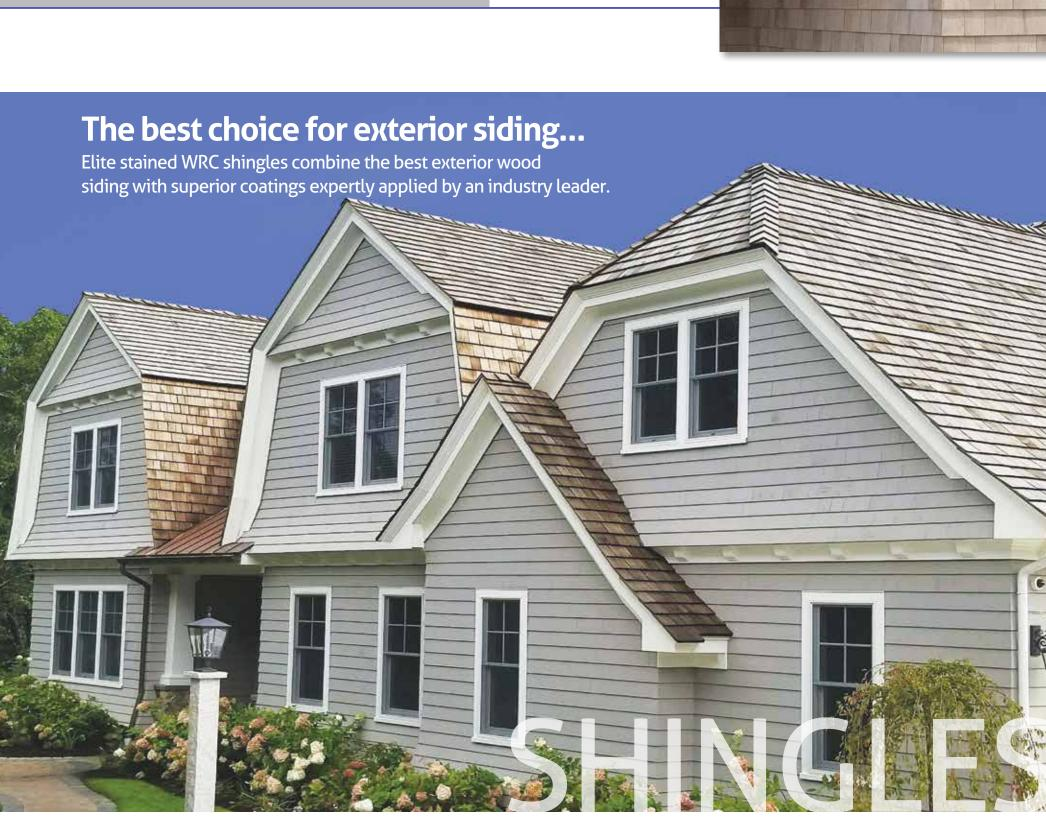






## WESTERN RED CEDAR **SHINGLES**







- No grades to choose from, just the very best grade produced for sidewall shingles
- Always Kiln-Dried to proper moisture content for superior coating adhesion
- 100% Clear, never any knots or defects, easier to work with
- 100% Heartwood provides a longer lasting shingle
- 100% Edgegrain ensures smoother, more consistent surfaces and superior coating adhesion versus shingles cut with flat grain
- 100% Edgegrain also creates better dimensional stability, therefore enhancing the performance of the coatings applied

### **Thicker and Wider Shingles**

- .45" thick butts combined with 100% edgegrain provide a heavier shadow line and ensure shingles lay flatter on the wall
- When properly installed, the thicker shingles minimize the potential for cupping, curling and lifting
- Shingles vary in width from 3" to 14" providing wider average widths and less total fasteners used on the project

### **More Exposure Options**

• Better exterior design flexibility with 18" length, thicker butt shingles allows for up to a maximum of 7" exposures on the wall

### **Superior Coating Technology**

 Coatings offered from PPG, the originator and industry leader in machine applied coating technology

### **Expertly Coated Under Ideal Conditions**

- Coated by SBC Cedar, an industry leader in machine coating application for over 20 years
- Proprietary dipping process is executed in a factory controlled environment under ideal conditions of temperature and humidity to ensure the perfect finish every time



Refer to back cover for additional Elite shingle options



10

GENUINE

Coating Applicate

Coating Manufacturer

Distributed by







### **SHINGLES**

**Solid Stain Colors** 

**Phoenix Fossil** 

School House Brick Kendall Charcoal

Dark Ash

**Autumn Brown** 

Taupe

**Autumn Gray** 

**Monterey Grey** 

Corundum

# Design with solid color...



### **Solid Stain Colors** Primed Plus 1 Coat (In-Stock)

- 9 beautiful In-Stock Colors
- PPG Seal Grip acrylic, low VOC tannin stain blocking primer is used as a first coat for solid colors, offering maximum tannin stain protection
- Solid Color offerings are stained with PPG Machinecoat 100% acrylic, low VOC stain that provides mildew resistance, UV resistance and also repels water
- 10 year limited warranty on primer plus 1 solid color coat, against peeling and flaking
- Custom colors available, a set up charge applies if quantities are less then 40 boxes

Coastal 9 stock color palette is shown above. Due to printing limitations the exact color cannot be replicated. Please refer to actual color sample before ordering.

### **Solid Stain Colors** Primed Plus 2 Coat (Custom Order)

For extra protection, a longer coating life span and 25 year stain warranty, all standard colors can be ordered with primer plus 2 coats of Solid Stain, custom color matching is also available.

- PPG Seal Grip acrylic, low VOC tannin stain blocking primer is used as a first coat for solid colors, offering maximum tannin stain protection
- Solid Color offerings are stained with PPG Machinecoat 100% acrylic, low VOC stain that provides mildew resistance, UV resistance and also repels water
- 25 year limited warranty on primer plus 2 solid color coats against peeling and flaking
- Custom colors available, a set up charge applies if quantities are less then 40 boxes

Coating Applicator





12



### WESTERN RED CEDAR **SHINGLES**

Weathering Stain Aging Accelerant Tinted Clear Solutions & Semi Transparent Stain





# Weathering Stain Aging Accelerant (In-Stock)

For the oceanfront look of beautiful silver-gray shingles, Weathering Stain is the right choice. This PPG machine applied coating includes aging accelerants to enhance the natural process of Western Red Cedar turning a beautiful silver-gray tone. For best and fastest results, Weathering Stain shingles should be specified for homes that receive a large amount of sunlight and a limited amount of shade.

- Weathering Stain shingles are on the ground at Coastal and ready for prompt shipment.
- No finish warranty on Weathering Stain which is an aging accelerant only

# Maximum Cedartone Tinted Clear Solution (In-Stock)

Let the natural beauty, warmth and character of Clear Western Red Cedar show through with Maximum Cedartone. This PPG machine applied coating is a tinted clear solution that provides protection against the elements. Maximum Cedartone shingles are on the ground at Coastal and ready for prompt shipment.

• No finish warranty on Maximum Cedartone Tinted Clear Stock color is shown above. Due to printing limitations the exact color cannot be replicated. Please refer to actual color sample before ordering.

### **Semi Transparent Stains (Custom Order)**

Want a different shade and natural woodgrain to show through? A complete line up of PPG semi transparent stains is available as a custom order. Please contact your dealer for complete details.

Coating Applicate

Coating Manufacturer

Distributed b







## WESTERN RED CEDAR TRIM BOARDS & PATTERNS

Western Red Cedar trim and pattern boards are available in a variety of grades, dimensions, and textures to complement the style you have envisioned.



Refer to pages 17-18 for additional product specifications

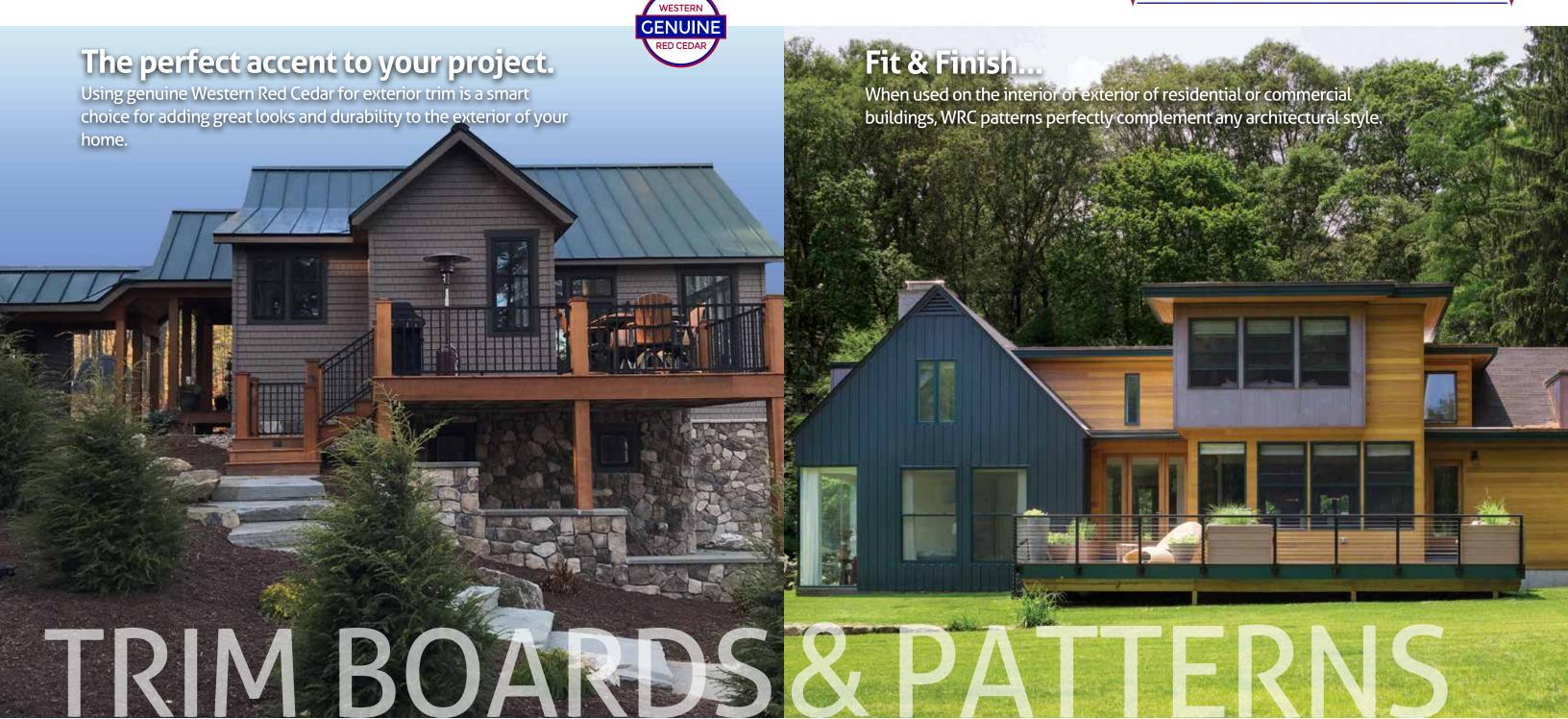


Photo courtesy of Incite Architecture & L. B. Hetherington Photography





### WESTERN RED CEDAR TECHNICAL INFORMATION

# Elite Western Red Cedar BEVEL SIDING SPECIFICATIONS

SURFACE Smooth & rough

**FORM** 

**GRADE** VG, VG TEX, AYE, & AYE TEX

Solid or finger jointed

**FINISH** Raw, primed, or pre-finished (custom)

Touch up kits available

**LENGTH** Solid: 3'-20', 6'-20', 17'-20' (Clear VG only)

Finger Joint: 16' (up to 10% trimbacks)

\*8" end glued

WRC BEVEL COV		
Product Мах. Exposure		Pieces Per 100 Sq. Ft.
1/2 x 6 WRC Bevel	4 1/2"	267
1/2 x 8 WRC Bevel	6 1/2"	185

Other bevel dimensions and grades are available including:		
3/4 x 8 VG		
3/4 x 10 VG		
1/2 x 4 Aye		

# Elite Western Red Cedar SHINGLE SPECIFICATIONS

WRC SHINGLE SPECIFICATION			
Grade	Size	Exposure	Butt
#1 R&R KD	18"	7"	.45"

WRC SHING	LE COVERAGE CHART	
Shingle Exposure	Approx. square foot coverage per box	Boxes needed per 100 square foot of coverage
5"	18	5.56
5-1/2"	19.5	5.13
6"	21.5	4.66
6-1/2"	23	4.36
7"	25	4



Box covers 25 square feet at 7" exposure

#### Additional shingle options on back cover

# Elite Western Red Cedar TRIM SPECIFICATIONS

SPECIES Western Red Cedar FIN

**GRADE** A+ VG S4S & A+ VG S1S2E

FORM Solid

FINISH Raw or pre-finished (custom)

**LENGTHS** 8' through 20'

A+ VG S4S BOARDS			
Grade	Nominal	Actual	Lengths
A+ VG S4S	1 x4	11/16" x 3-1/2"	8'-20'
A+ VG S4S	1 x 6	11/16" x 5-1/2"	8'-20'
A+ VG S4S	1 x 8	11/16" x 7-1/4"	8'-20'
A+ VG S4S	1 x 10	11/16" x 9-1/4"	8'-20'
A+ VG S4S	1 x 12	11/16" x 11-1/4"	8'-20'
A+ VG S4S	5/4 x 4	1" x 3-1/2"	8'-20'
A+ VG S4S	5/4 x 6	1" x 5-1/2"	8'-20'
A+ VG S4S	5/4 x 8	1" x 7-1/4"	8'-20'
A+ VG S4S	5/4 x 10	1" x 9-1/4"	8'-20'
A+ VG S4S	5/4 x 12	1" x 11-1/4"	8'-20'
A+ VG S4S	2 x 4	1-1/2" x 3-1/2"	8'-20'
A+ VG S4S	2 x 6	1-1/2" x 5-1/2"	8'-20'

1-1/2" x 7-1/4"

1-1/2" x 9-1/4"

1-1/2" x 11-1/4"

A+ VG S1S2E	BOARDS		
Grade	Nominal	Actual	Lengths
A+ VG S1S2E	1 x 4	11/16" x 3-1/2"	8'-20'
A+ VG S1S2E	1 x 6	11/16" x 5-1/2"	8'-20'
A+ VG S1S2E	1 x 8	11/16" x 7-1/4"	8'-20'
A+ VG S1S2E	1 x 10	11/16" x 9-1/4"	8'-20'
A+ VG S1S2E	1 x 12	11/16" x 11-1/4"	8'-20'
A+ VG S1S2E	5/4 x 4	1" x 3-1/2"	8'-20'
A+ VG S1S2E	5/4 x 6	1" x 5-1/2"	8'-20'
A+ VG S1S2E	5/4 x 8	1" x 7-1/4"	8'-20'
A+ VG S1S2E	5/4 x 10	1" x 9-1/4"	8'-20'
A+ VG S1S2E	5/4 x 12	1" x 11-1/4"	8'-20'

### **Elite Western Red Cedar**

### **PATTERNS SPECIFICATIONS**

GRADE A+ VG & A+ MG

AT VO & AT MO

2 x 8

2 x 10

2 x 12

FORM Solid

A+ VG S4S

A+ VG S4S

A+ VG S4S

FINISH Raw (Smooth face & resawn back)

LENGTHS 6' through 20'

8'-20'

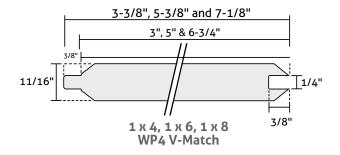
8'-20'

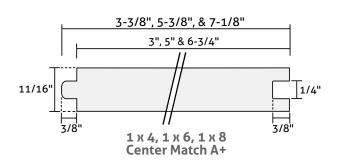
8'-20'

PATTERNS WP4&CM

A+ WP4 V-MATCH			
Pattern	Nominal	Actual	Lengths
V-Match MG	1 x 4	11/16" x 3-3/8"	6'-20'
V-Match VG & MG	1 x 6	11/16" x 5-3/8"	6'-20'
V-Match MG	1 x 8	11/16" x 7-1/8"	6'-20'

CM CENTER MATCH A+			
Pattern	Nominal	Actual	Lengths
CM	1 x 4	11/16" x 3-3/8"	6'-20'
CM	1 x 6	11/16" x 5-3/8"	6'-20'
CM	1 x 8	11/16" x 7-1/8"	6'-20'







### WESTERN RED CEDAR SHINGLE OPTIONS

### **Western Red Cedar Shingle - Touch Up Stain Options**

When installing Elite stained Western Red Cedar shingles all cuts must be touched up to maintain coating warranties. Color matched touch up stain options are listed below. Please specify at time of ordering.

Touch Up Kits Gallons (4-4 ounce dabber application bottles)

### **Western Red Cedar Shingle - Designer Fancy Cut Shingle Options**

For custom architectural details, Elite stained Western Red Cedar shingles are also available in fancy cuts as a custom order. Choose from 9 different styles below.

Photos courtesy of Cedar Shake and Shingle Bureau. Consult www.cedarbureau.org for the most current technical details.











Diagonal

**Fishscale** 

Diamond

Square











Half-Cove

Hexagonal

Octagonal

Round

**Arrow** 



Refer to pages 17-18 for additional product specifications







